

DAIMLER

Annual Press Conference


Dr. Dieter Zetsche Chairman of the Board of Management of Daimler AG Head of Mercedes-Benz Cars

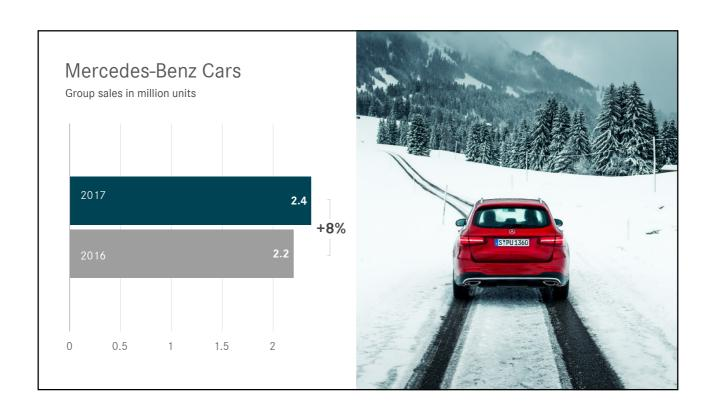
February 1, 2018

Contents

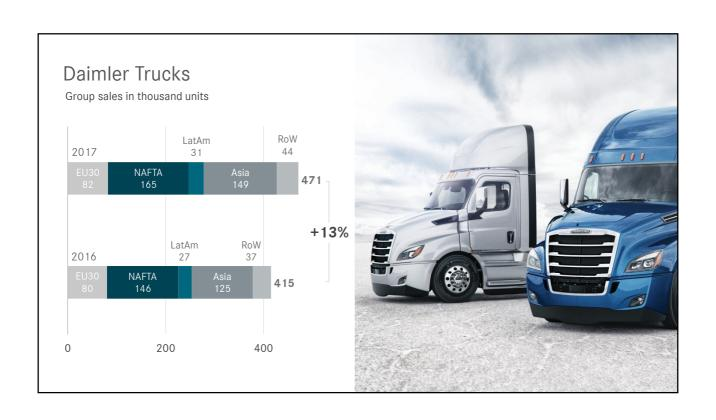
Highlights 2017

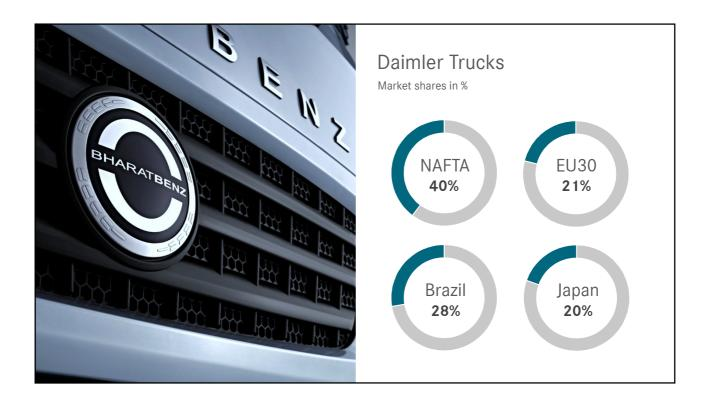
Divisional information Group financials Outlook Guidance

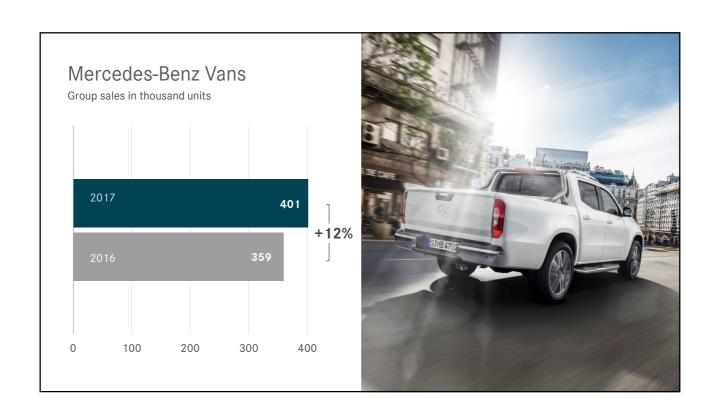








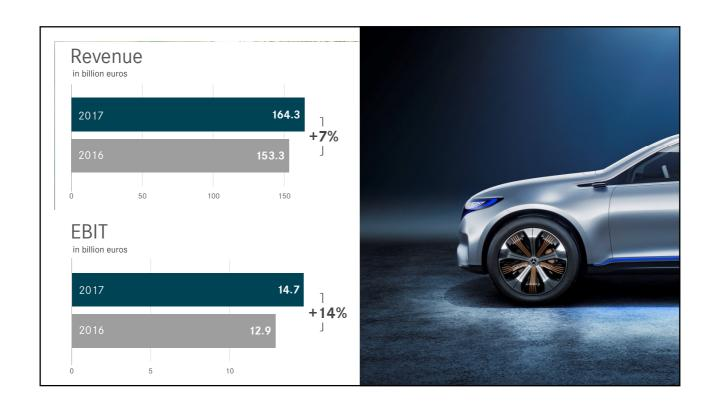















DAIMLER

Annual Press Conference

Bodo Uebber Member of the Board of Management Finance & Controlling and Daimler Financial Services


February 1, 2018

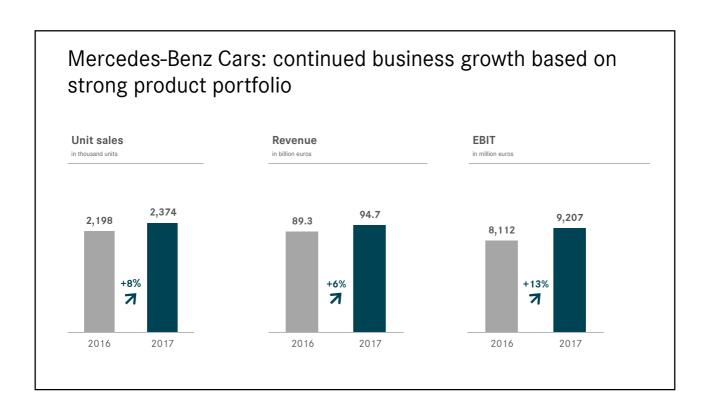
Contents

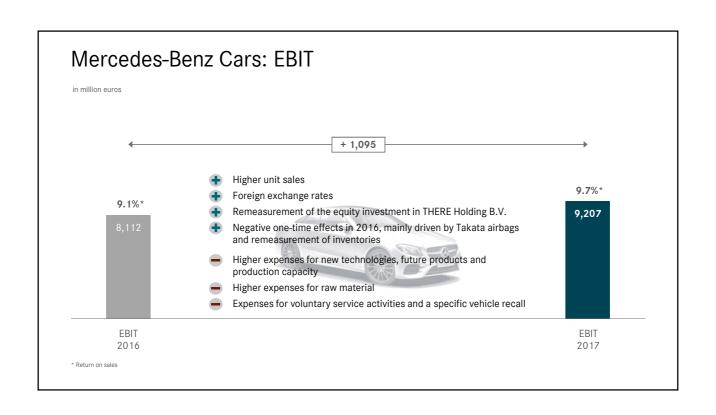
Highlights 2017 **Divisional information**Group financials

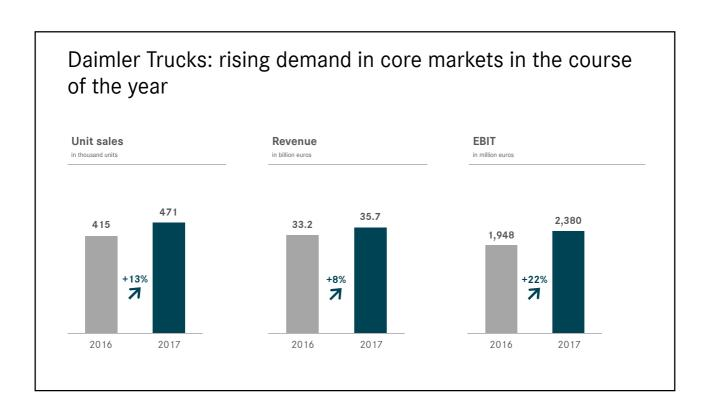
Outlook

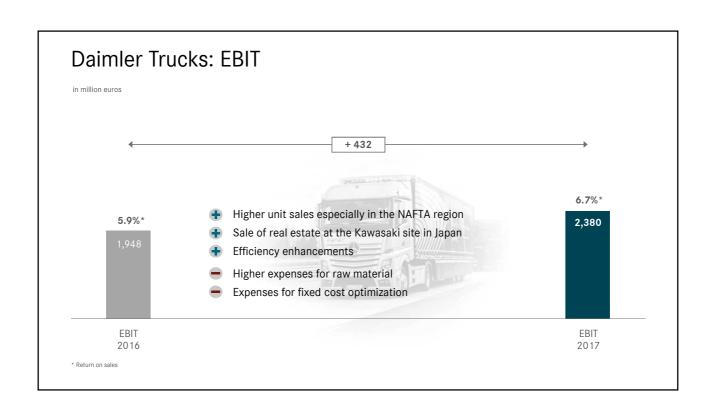
Guidance

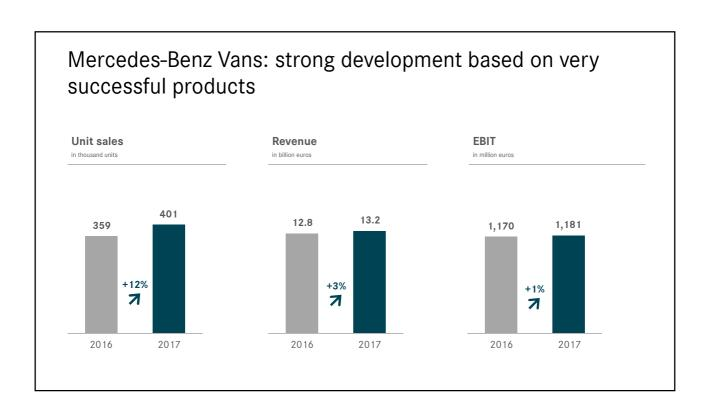


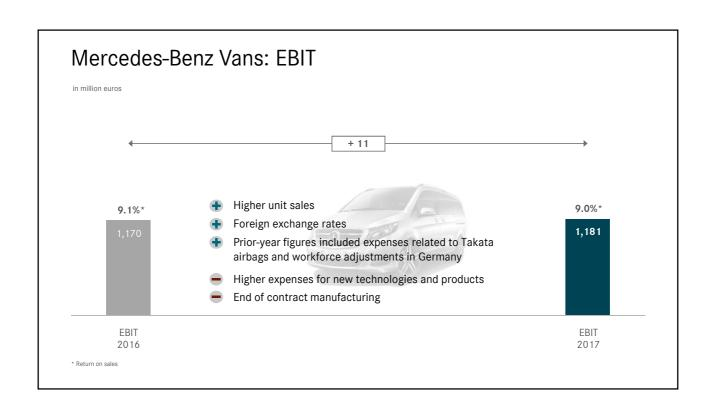


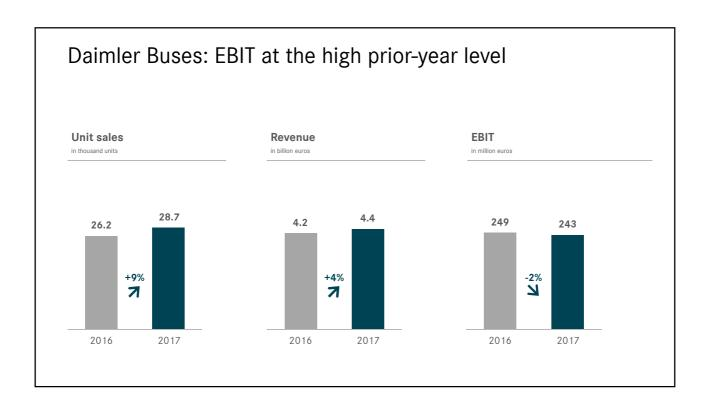


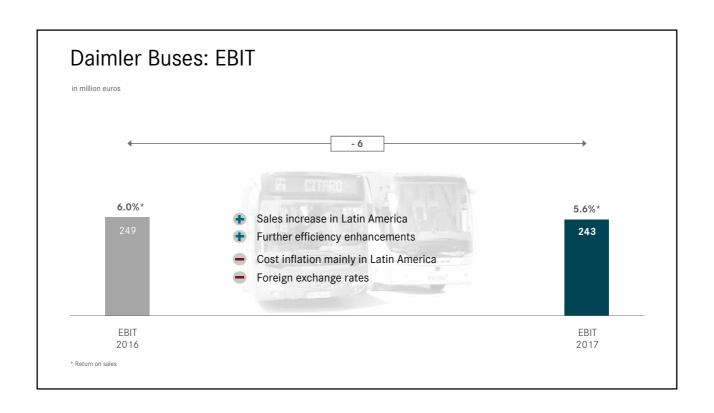


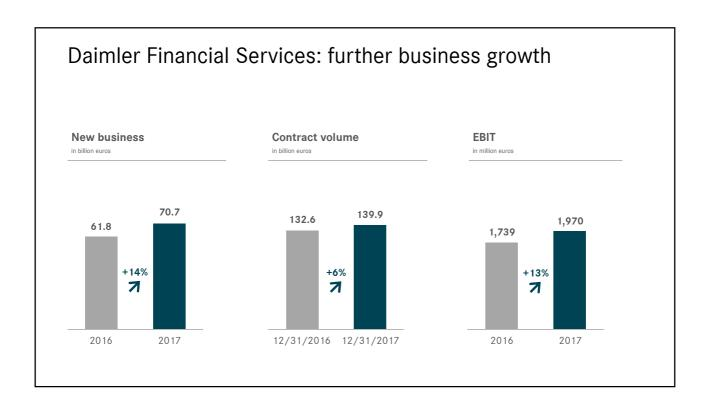









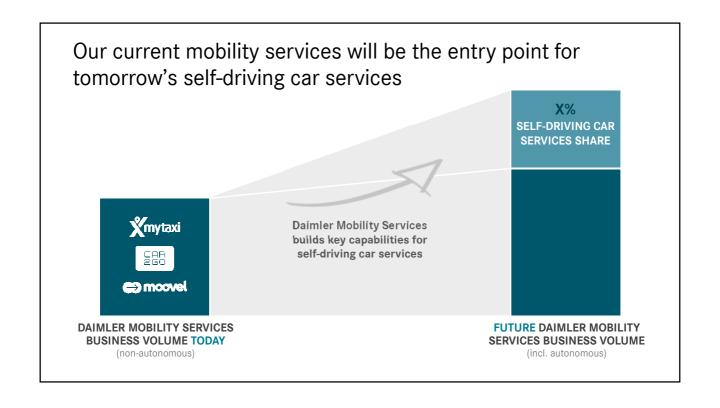






Daimler Mobility Services: our current portfolio is a strong starting point to conquer the customer interface **DAIMLER MOBILITY SERVICES** STRATEGIC **BUSINESS PORTFOLIO* TARGETS** CAR SHARING RIDE-HAILING MULTI-MODAL **GENERATE NEW REVENUE EXTEND DAIMLER ECOSYSTEM** PREPARE FOR THE FUTURE 17.8_{mn} >100 **GROW CUSTOMER BASE** INTERACTIONS

* YTD December 2017; numbers for car2go, moovel, mytaxi, Taxibeat and CleverTaxi.



Contents

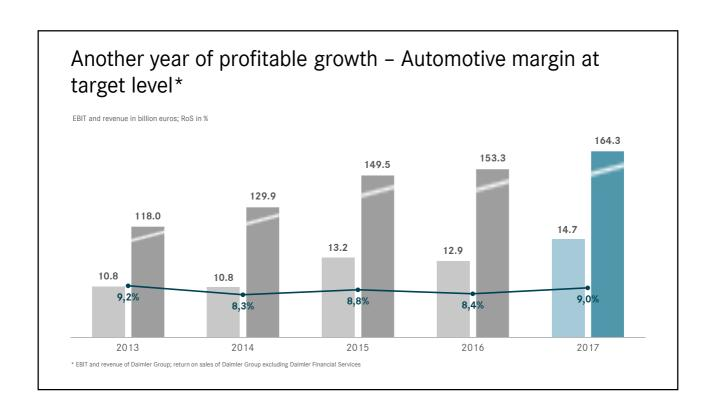
Highlights 2017
Divisional information **Group financials**Outlook
Guidance

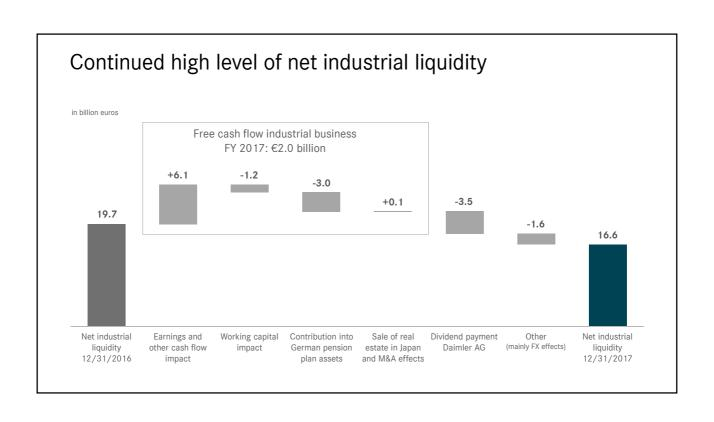


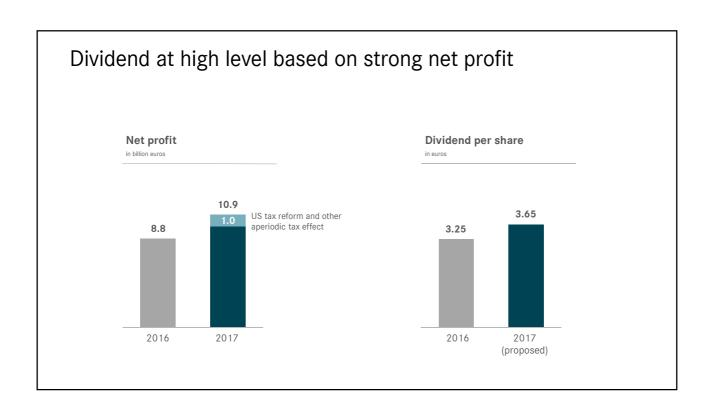
Key figures

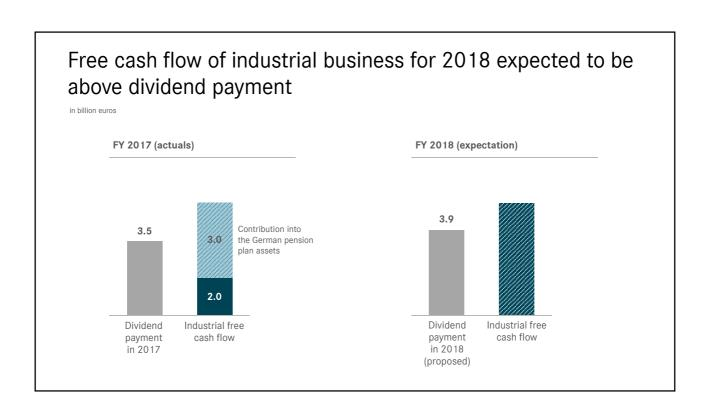
in billion euros

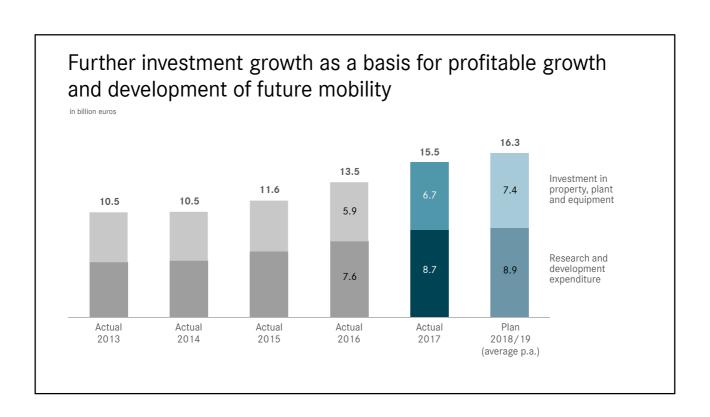
III DIIIIOII euros	2016	2017
Unit sales (in thousands of units)	2,998	3,274
Revenue	153.3	164.3
EBIT	12.9	14.7
Net profit	8.8	10.9
Free cash flow of the industrial business	3.9	2.0
Earnings per share (in euros)	7.97	9.84
Dividend per share (in euros)	3.25	3.65

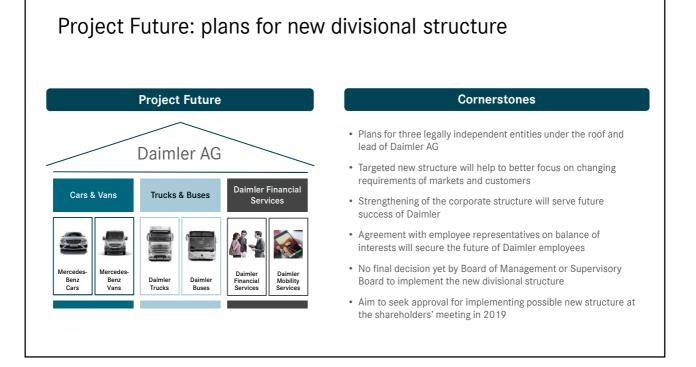






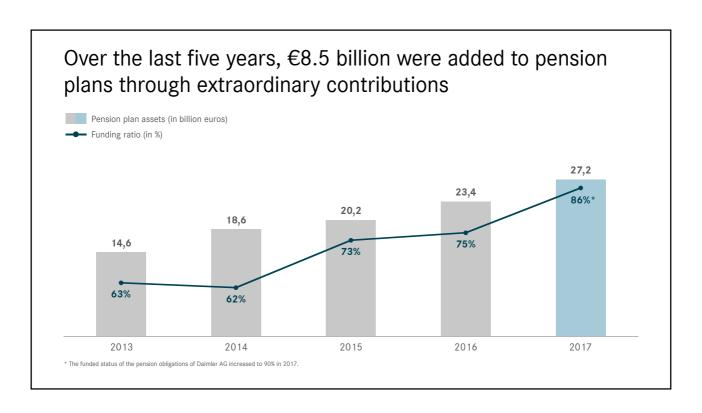






Project Future: current activities

- Based on positive results of a first feasibility study, the Board of Management and the Supervisory Board decided in October 2017 to pursue Project "Future" and to initiate respective preparatory measures.
- Agreement with employee representatives on a comprehensive balance of interests including job guarantees
 until the end of 2029 and an extraordinary pension contribution of €3 billion.
- Current activities include an extensive and thorough due diligence of all economic, tax-related and organizational issues of the planned new structure at our locations worldwide.
- Analyses comprise more than 700 subsidiaries in more than 60 countries.
- In the case of a positive result of the current feasibility study, the Board of Management and Supervisory Board would give the go-ahead for the transformation during the course of the year.
- Ultimately, the new structure has to be decided by our shareholders with a majority of at least 75%. For this purpose, we strive for the Annual General Meeting in the spring of 2019.
- We are currently well on schedule with Project "Future". This takes into account the size, extent and complexity of the project.



DAIMLER


Annual Press Conference

Dr. Dieter Zetsche Chairman of the Board of Management of Daimler AG Head of Mercedes-Benz Cars

February 1, 2018

Contents

Highlights 2017
Divisional information
Group financials
Outlook
Guidance







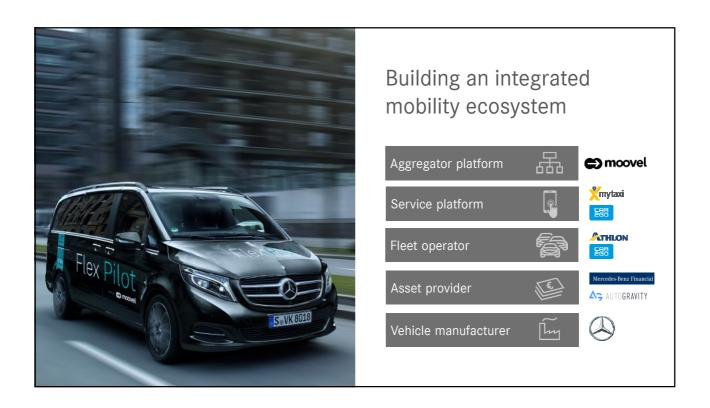
The new Sprinter:
Meeting all customer needs


>1,000
basic
variants
variants

























Contents

Highlights 2017
Divisional information
Group financials
Outlook
Guidance





2018 sales outlook

- Mercedes-Benz Cars
 Slightly higher unit sales
- Daimler Trucks
 Significantly higher unit sales
- Mercedes-Benz Vans
 Significantly higher unit sales
- **Daimler Buses**Significantly higher unit sales



2018 EBIT outlook



Daimler group

Around the prior-year level



Mercedes-Benz Cars

Around the prior-year level



Daimler Trucks

Significantly above the prior-year level



Mercedes-Benz Vans

Slightly below the prior-year level



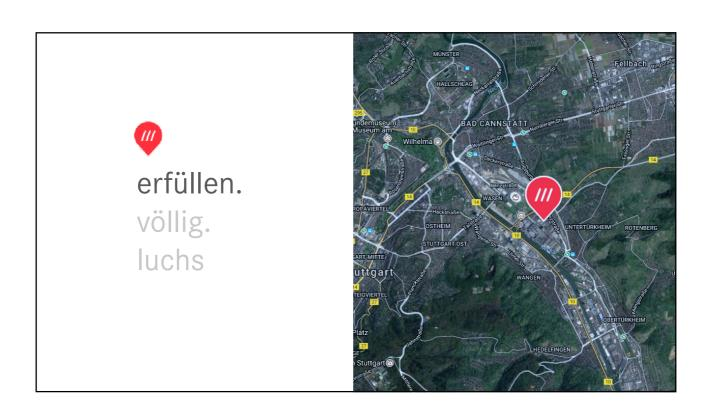
Daimler Buses

Significantly above the prior-year level




Daimler Financial Services

Around the prior-year level








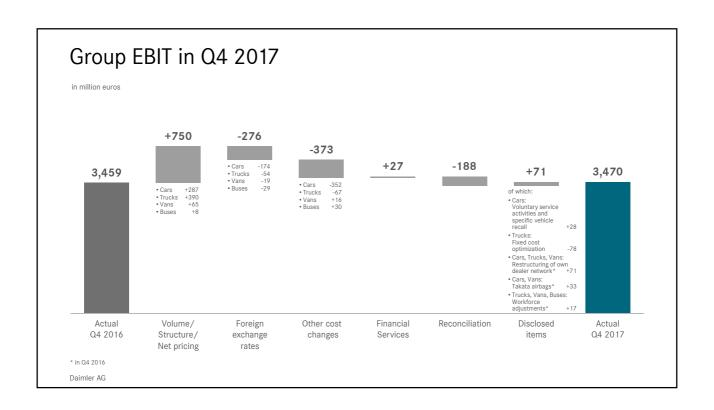
Strong financial and balance sheet figures support our financial strength and A-rating in billion euros Dec. 31, 2016 Dec. 31, 2017 **Daimler Group** Equity ratio 24.0% 22.1 Gross liquidity -4.5 Funded status of pension obligations Funding ratio 86% **Industrial business** 46.4% Equity ratio 16.6 Net liquidity 2.0 Free cash flow Daimler AG

nousand ur	iits	2016	2017	% change
-	Daimler Group	2,998.4	3,273.9	+9
-	of which			
	Mercedes-Benz Cars	2,198.0	2,373.5	+8
	Daimler Trucks	415.1	470.7	+13
	Mercedes-Benz Vans	359.1	401.0	+12
	Daimler Buses	26.2	28.7	+9

in billion euros	2016	2017	% change	
Daimler Group	153.3	164.3	+7	
of which				
Mercedes-Benz Cars	89.3	94.7	+6	
Daimler Trucks	33.2	35.7	+8	
Mercedes-Benz Vans	12.8	13.2	+3	
Daimler Buses	4.2	4.4	+4	
Daimler Financial Services	20.7	23.8	+15	
Contract volume of Daimler Financial Services*	132.6	139.9	+6	

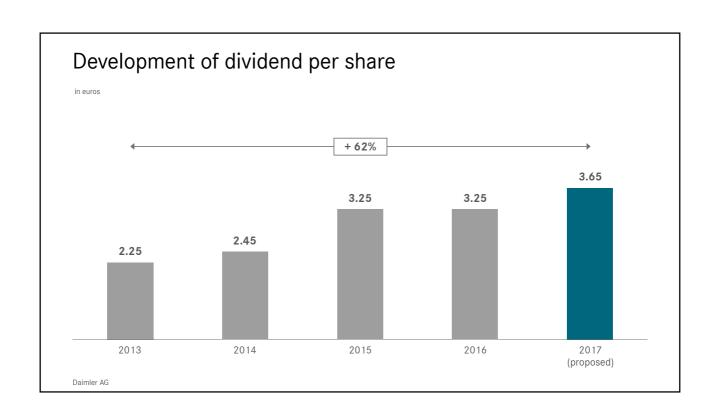
Revenue by region				
in billion euros	2016	2017	% change	
Daimler Group	153.3	164.3	+7	
of which				
Europe	63.4	68.4	+8	
of which Germany	23.5	23.9	+2	
NAFTA	45.0	46.9	+4	
of which United States	39.2	40.5	+3	
Asia	35.6	38.8	+9	
of which China*	16.0	18.3	+14	
Other markets	9.3	10.2	+10	

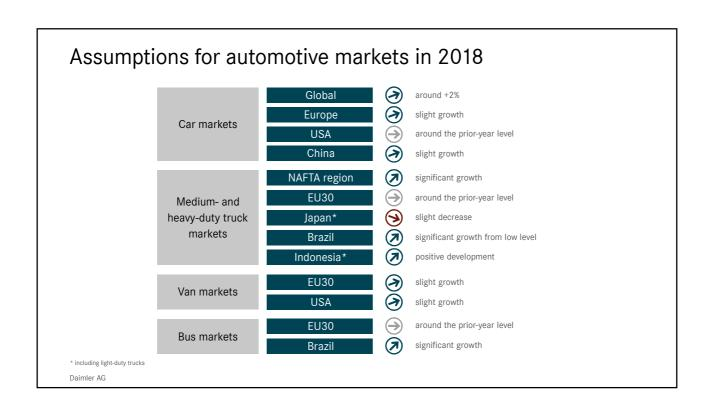


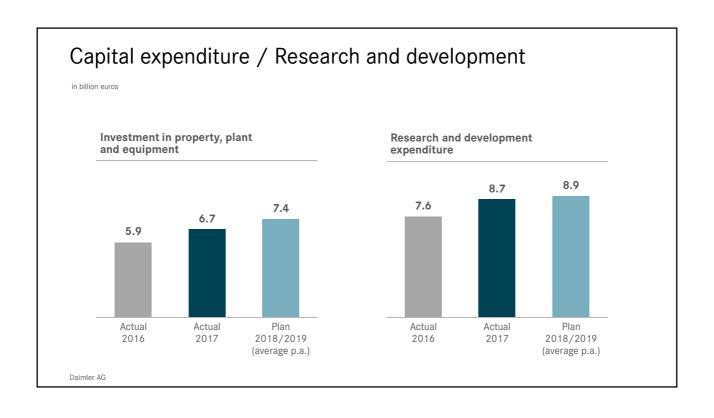


	2	016	2017		
EBIT in million euros; RoS/RoE in %	EBIT	RoS/RoE*	EBIT	RoS/RoE*	
Daimler Group	12,902	8.4	14,682	9.0	
of which					
Mercedes-Benz Cars	8,112	9.1	9,207	9.7	
Daimler Trucks	1,948	5.9	2,380	6.7	
Mercedes-Benz Vans	1,170	9.1	1,181	9.0	
Daimler Buses	249	6.0	243	5.6	
Daimler Financial Services	1,739	17.4	1,970	17.6	
Reconciliation	-316	-	-299	-	


	Q4	2016	Q4 2017		
EBIT in million euros; RoS/RoE in %	EBIT	RoS/RoE*	EBIT	RoS/RoE*	
Daimler Group	3,459	8.7	3,470	8.1	
of which		•			
Mercedes-Benz Cars	2,561	10.7	2,422	9.7	
Daimler Trucks	347	4.1	555	5.8	
Mercedes-Benz Vans	156	4.5	248	6.6	
Daimler Buses	77	6.0	88	6.8	
Daimler Financial Services	390	15.2	417	14.2	
Reconciliation	-72	-	-260	_	

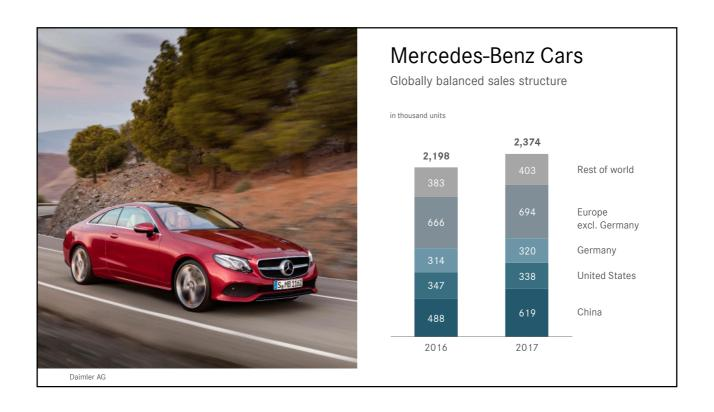


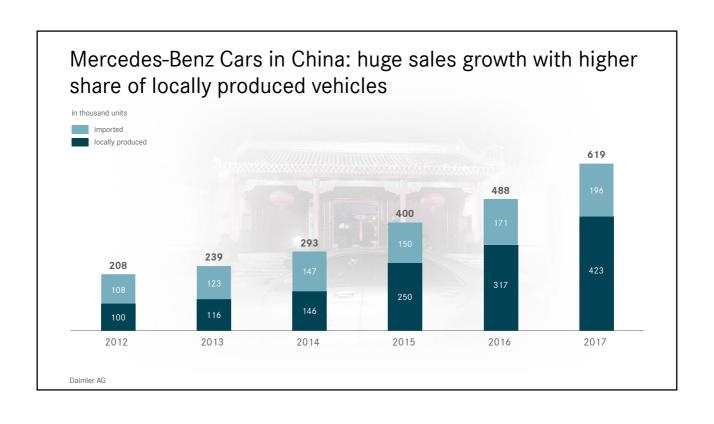




billion euros	Investment in property, plant and equipment		Research and development expenditure			
	Actual 2016	Actual 2017	Plan* 2018-2019	Actual 2016	Actual 2017	Plan* 2018-2019
Daimler Group	5.9	6.7	7.4		8.7	8.9
of which		•				
Mercedes-Benz Cars	4.1	4.8	5.5		6.6	7.0
Daimler Trucks	1.2	1.0	1.2		1.3	1.3
Mercedes-Benz Vans	0.4	0.7	0.4	0.4	0.6	0.5
Daimler Buses	0.1	0.1	0.1	0.2	0.2	0.2
Daimler Financial Services	0.04	0.04	0.05		-	-

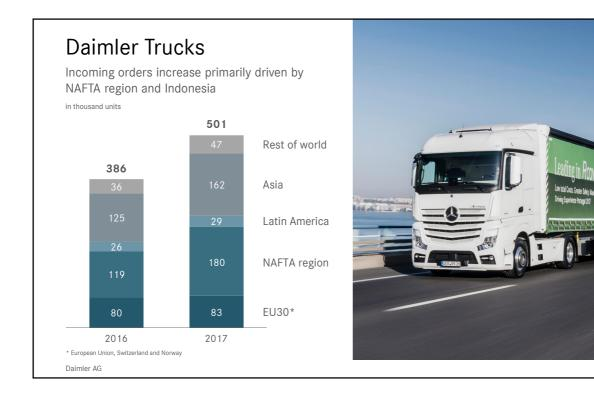


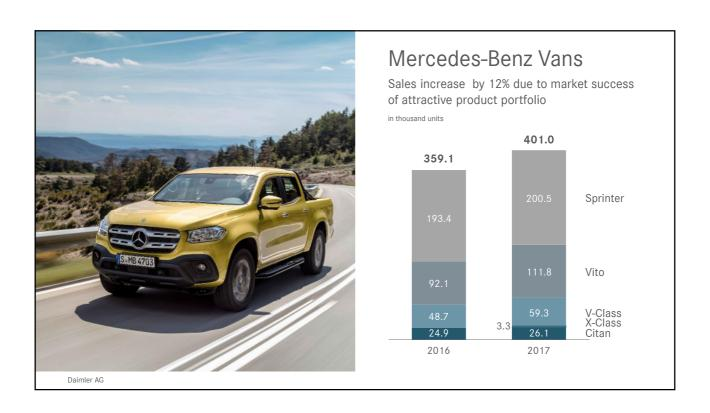




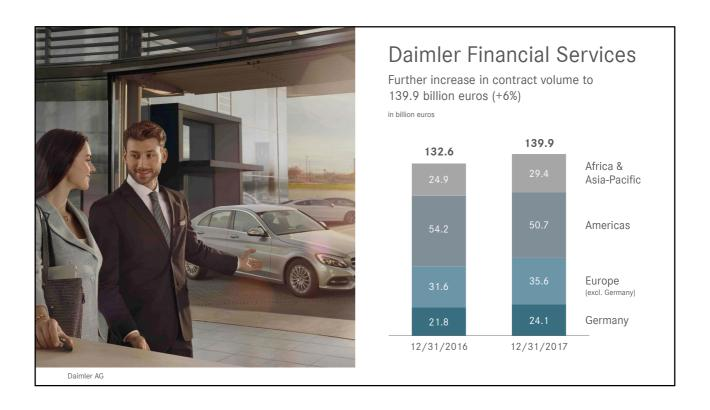


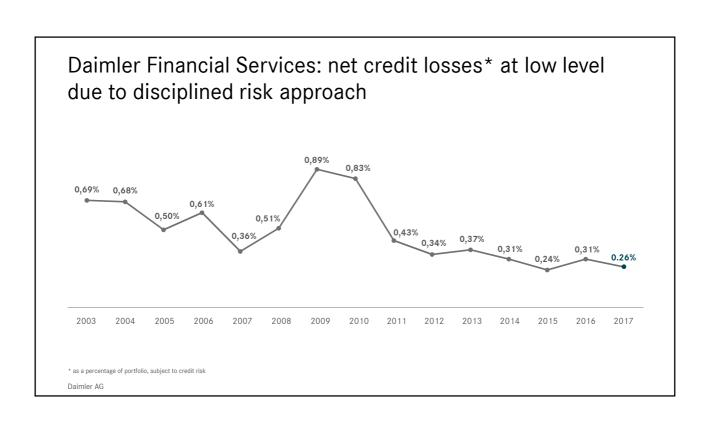
Daimler Trucks Sales increase by 13% mainly driven by NAFTA region and Asia in thousand units 471 415 444 Rest of world 149 Asia 125 27 146 165 NAFTA region NAFTA region 80 82 EU30* 2016 2017 * European Union, Switzerland and Norway

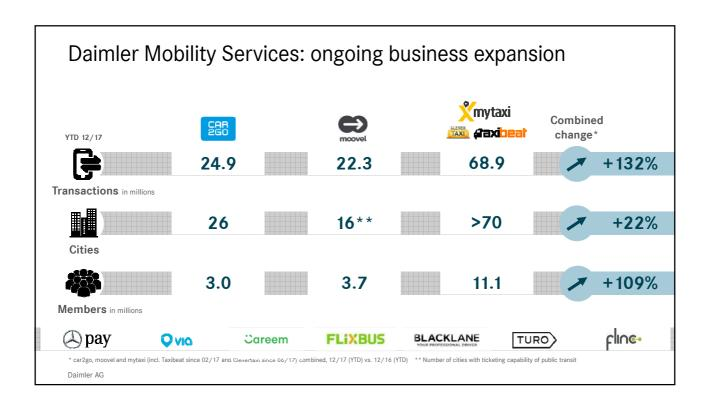












Disclaimer

This document contains forward-looking statements that reflect our current views about future events. The words "anticipate," "assume," "believe," "estimate," "expect," "intend," "may," "can," "could," "plan," "project," "should" and similar expressions are used to identify forward-looking statements. These statements are subject to many risks and uncertainties, including an adverse development of global economic conditions, in particular a decline of demand in our most important markets; a deterioration of our refinancing possibilities on the credit and financial markets; events of force majeure including natural disasters, acts of terrorism, political unrest, armed conflicts, industrial accidents and their effects on our sales, purchasing, production or financial services activities; changes in currency exchange rates; a shift in consumer preferences towards smaller, lower-margin vehicles; a possible lack of acceptance of our products or services which limits our ability to achieve prices and adequately utilize our production capacities; price increases for fuel or raw materials; disruption of production due to shortages of materials, labor strikes or supplier insolvencies; a decline in resale prices of used vehicles; the effective implementation of cost-reduction and efficiency-optimization measures; the business outlook for companies in which we hold a significant equity interest: the successful implementation of strategic cooperations and joint ventures; changes in laws, regulations and government policies, particularly those relating to vehicle emissions, fuel economy and safety; the resolution of pending government investigations or of investigations requested by governments and the conclusion of pending or threatened future legal proceedings; and other risks and uncertainties, some of which we describe under the heading "Risk and Opportunity Report" in the current Annual Report. If any of these risks and uncertainties materializes or if the assumptions underlying any of our forward-looking statements prove to be incorrect, the actual results may be materially different from those we express or imply by such statements. We do not intend or assume any obligation to update these forward-looking statements since they are based solely on the circumstances at the date of publication.

Daimler AG